





Certificate of Analysis

For Laboratory Use Only

Structure

PRODUCT NAME Soyasaponin III

PART NUMBER 00019338

STANDARD TYPE Analytical Standard (AS)

LOT NUMBER 00019338-099

REPORT NUMBER CDXA-RSS-9039-00

SAMPLE NUMBER CDXP-20-00413

DATE OF SAMPLE 06/11/2020

DATE OF REPORT 07/16/2020

CHEMICAL NAMES (3β,4β,22β)-22,23-Dihydroxyolean-12-en-3-yl 2-O-β-D-galactopyranosyl)-β-D-

glucopyranosiduronic acid; Soyasaponin Bb'

CHEMICAL FORMULA C42H68O14

MOLECULAR WEIGHT (MW) 796.98

CHEMICAL FAMILY Saponin

CAS NUMBER [55304-02-4]

EC#(EINECS) NA

RTECS LZ6500560

ANALYTICAL RESULTS

TEST	METHOD	SPECIFICATION	RESULT
HPLC	0.700.10.2.METH22	NA	93.1%
Mass Spectrum	0.700.12.27	Conforms	Conforms
Appearance	NA	NA	White powder

STORAGE CONDITIONS

STORAGE +4 °C in a dry place.

EXPIRATION DATE 06/2025 under the above conditions.







Certificate of Analysis

For Laboratory Use Only

ANALYTICAL CONDITIONS

INSTRUMENT AGILENT 1260 HPLC UV-VIS (DAD);

AB-SCIEX 6600 TRIPLE TOF

COLUMN Phenomenex Luna C18(2) 150 x 2.00 mm, 5 µm particle size

MOBILE PHASE A - 0.1% Trifluoroacetic acid in Ultrapure water, B - Acetonitrile;

Isocratic 5% B for 5 minutes, then increasing to 95% B over 20 minutes. Hold at

95% B for 15 minutes.

COLUMN TEMP. 60 °C

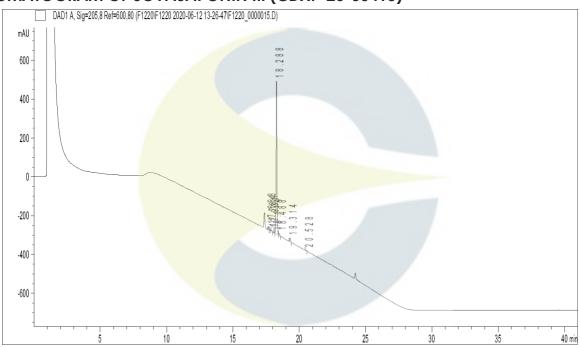
FLOW RATE 0.4 mL/minute

INJECTION VOL. 4.0 μL

INJECTION CONC. 1.1 mg/mL in Dimethyl Sulfoxide

DETECTION $205 \pm 4 \text{ nm}$

HPLC CHROMATOGRAM OF SOYASAPONIN III (CDXP-20-00413)





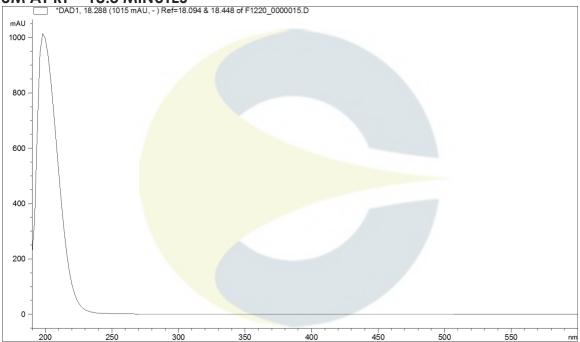




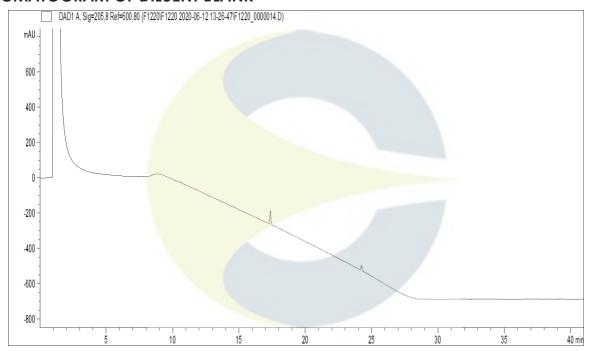
Certificate of Analysis

For Laboratory Use Only

UV SPECTRUM AT RT = 18.3 MINUTES



HPLC CHROMATOGRAM OF DILUENT BLANK





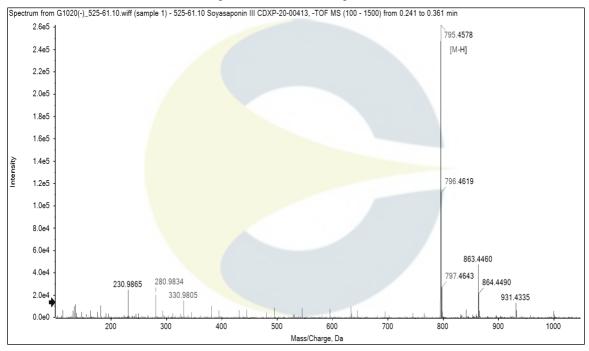




Certificate of Analysis

For Laboratory Use Only

MASS SPECTRUM OF SOYASAPONIN III (CDXP-20-00413)



REVISION HISTORY

Revision History	Date of Revision	Document/Changes

00 07/16/2020 New report